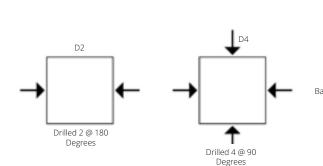
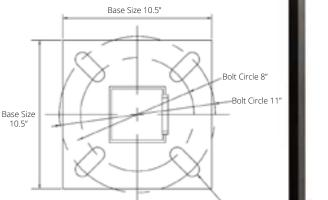
The Alume Straight Square Steel poles are built from high strength steel tube and are available side drilled for arm mounted area lighting luminaires or with tenon mounts for flood and post top luminaires. Typical area lighting applications include retail centers, industrial parks, schools and universities, public transit and airports, office buildings and medical facilities. Mounting heights of 10' to 30'.

Project:	Type:
Location:	
Prepared By:	Date:
Comments:	

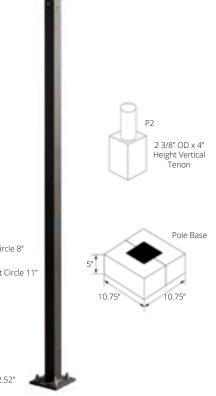
### **Performance Summary**

- · Dallas, TX and Temecula, CA warehoused product with same day shipping
- Standard length poles Include 2 3/8" OD vertical tenon
- Polycarbonate top cover and hole plugs for unused drilling locations
- Poles are pre-drilled for side mount
- Drill templates available for a variety of luminaire mounting options
- Die cast aluminum reinforced cast iron hand-hole and cover with ground screw
- Anchor bolts are Included and sized based on selected pole size
- · Pole includes a two-piece formed steel base cover
- Base cover is easily assembled and fitted over pole base
- Conforms to ASTM-A 500 Grade B: minimum yield strength of 46,000 PSI
- Galvanized steel with 11 gauge (.120") wall thickness
- Textured architectural polyester powdercoat finish
- · Baked to ensure maximum paint adhesion, hardness and durability
- Custom length pole height cutting is availablePaint matched pole accessories are available





# ALUME SQUARE Straight 4" Square Steel Poles



#### Models:

- WDP20F4NSQ: Up to 20 foot, 4 inch square, 11 gauge pole, 8"-9" bolt circle, 10.5" base size, 3/4" base thickness, 4" bolt projection
- WDP25F4NSQ: Up to 25 foot, 4 inch square, 11 gauge pole, 8"-9" bolt circle, 10.5" base size, 3/4" base thickness, 4" bolt projection
- WDP30F5NSQ: Up to 30 foot, 5 inch square, 10 gauge pole, 10"-11" bolt circle, 11" base size, 1" base thickness, 4" bolt projection

Ordering	Information	1:		Part Number:						
		*Adder Applies. Extend	ded Lead Time Applies.	Ordering Example: WDP20F4NSQ-20-BZ-P2-N						
Family	Pole Height	Housing Finish	Pole Top Mounting		Options	Accessories				
WDP20F4NSQ WDP25F4NSQ WDP30F5NSQ	10 - 10 Foot* 12 - 12 Foot* 14 - 14 Foot* 16 - 16 Foot* 18 - 18 Foot* 20 - 20 Foot 25 - 25 Foot 30 - 30 Foot CS - Custom*	BZ - Bronze CS - Custom*			NO - No Options LAB - Less Anchor Bolts LBC - Less Base Cover	SEE NEXT PAGE				



#### EPA:

Wind Loading and Dimensional Data:																		
Pole Description		80 MPH		90 MPH		100 MPH		110 MPH		120 MPH		130 MPH		140 MPH		150 MPH		
Shaft Size & Wall Thickness	Mounting Height	Max EPA (SQ FT)	Max Weight (LBS)	Max EPA (SQ FT)	Wax Weight (LBS)	Max EPA (SQ FT)	Max Weight (LBS)	Max EPA (SQ FT)	Wax Weight (LBS)	Max EPA (SQ FT)	Max Weight (LBS)	Structure Weight (lbs.)						
4" Square, 11 Gauge	10' - 0"	30.6	765	20.0	500.0	16.0	400.0	13.0	325.0	10.5	263.0	8.5	213.0	7.0	175.0	6.0	150.0	73
	12'-0"	24.4	610	16.0	400.0	13.0	325.0	10.0	250.0	8.0	200.0	6.5	163.0	5.0	125.0	4.0	100.0	88
	14" - 0"	19.9	496	13.5	338.0	10.0	250.0	7.5	188.0	6.0	150.0	4.5	113.0	3.5	88.0	2.5	63.0	102
	16" - 0"	15.9	396	10.5	263.0	7.5	188.0	5.5	138.0	4.0	100.0	3.0	75.0	1.5	38.0	1.0	25.0	117
	18"-0"	12.6	315	8.0	200.0	5.5	138.0	4.0	100.0	2.5	63.0	1.5	38.0	0.5	13.0		-	131
	20' - 0"	9.6	240	6.0	150.0	4.0	100.0	2.5	63.0	1.0	25.0		-				-	146

#### **NOTES:**

- · Maximum EPA (Effective Projected Area) and weight values are based on AASHTO 2013 (90-150MPH) and AASHTO 2008 (80MPH)
- · Consult factory on loading criteria for pole top mounted luminaires and/or brackets
- Variations from sizes above are available upon inquiry at the factory
- · Satisfactory performance of poles is dependent upon the pole properly attached to a supporting foundation of adequate design
- Structure weight is a nominal value which includes the pole shaft and base plate only
- Side drilled poles include polycarbonate pole cap
- · All poles include anchor bolts standard, consult dimension table for size based on pole dimensions
- · All poles include square 2-piece bronze base cover
- Pole accessories listed below use their own part number
- · Pole accessories are field installed
- Pole accessories color match the bronze pole



## Accessories for 4" Straight Square Steel Pole:

VVDPTSB290SZ - Twin Spoke Bracket, 90 Degree Arms, **VVDPTSB1SZ** - Single Spoke Bracket, fits P2 Tenon VVDPTSB2180SZ- Twin Spoke Bracket, 180 Degree fits P2 Tenon Arms, fits P2 Tenon VVDPTSB390SZ - Triple Spoke Bracket, 90 Degree VVDPTSB3120SZ - Triple Spoke Bracket, 120 Degree VVDPTSB490SZ - Quad Spoke Bracket, 90 Degree Arms, fits P2 Tenon Arms, fits P2 Tenon Arms, fits P2 Tenon VVDPRSTR180BHZ - 180 Degree Triple Bullhorn, 30 VVDPRSQ180BHZ- 180 Degree Quad Bullhorn, 30 1/4" VVDPRSD180BHZ - 180 Degree Double Bullhorn, 42 Span between mounting points, fits P2 Tenon 1/4" Span between mounting points, fits P2 Tenon 7/8" Span between mounting points, fits P2 Tenon VVDPSS4TRVTZ - Triple Square Vertical Tenon, 26" VVDPSS4Q0VTZ - Quad Square Vertical Tenon, 90 VVDPSS4Q180VTZ - Quad Square Vertical Tenon, 180 Degree, 26" Span between mounting points, fits P2 Span between mounting points, fits P2 Tenon Degree, 26" Span between mounting points, fits P2 VVDPSS4TVTZ- Twin Square Vertical Tenon, 26" VVDPSS4T180HTZ - Twin Square Horizontal Tenon, 180 VVDPSS4T90HTZ - Twin Square Horizontal Tenon, Span between mounting points, fits P2 Tenon 90 Degree **VVDPSS4TR90HTZ** - Triple Square Horizontal Tenon, VVDPSS4Q90HTZ - Quad Square Horizontal Tenon, 90 VVDPRSWMBZ - Wall Mount Bracket 90 Degree



## Accessories for 5" Straight Square Steel Pole:

VVDPTSB290SZ - Twin Spoke Bracket, 90 Degree Arms, **VVDPTSB1SZ** - Single Spoke Bracket, fits P2 Tenon VVDPTSB2180SZ- Twin Spoke Bracket, 180 Degree fits P2 Tenon Arms, fits P2 Tenon VVDPTSB390SZ - Triple Spoke Bracket, 90 Degree VVDPTSB3120SZ - Triple Spoke Bracket, 120 Degree VVDPTSB490SZ - Quad Spoke Bracket, 90 Degree Arms, fits P2 Tenon Arms, fits P2 Tenon Arms, fits P2 Tenon VVDPRSTR180BHZ - 180 Degree Triple Bullhorn, 30 VVDPRSQ180BHZ- 180 Degree Quad Bullhorn, 30 1/4" VVDPRSD180BHZ - 180 Degree Double Bullhorn, 42 Span between mounting points, fits P2 Tenon 7/8" Span between mounting points, fits P2 Tenon 1/4" Span between mounting points, fits P2 Tenon **VVDPSS5Q0VTZ** - Quad Square Vertical Tenon, 90 VVDPSS5TRVTZ - Triple Square Vertical Tenon, 26" VVDPSS5TVTZ- Twin Square Vertical Tenon, 26" Span between mounting points, fits P2 Tenon Degree, 26" Span between mounting points, fits P2 Span between mounting points, fits P2 Tenon VVDPRSWMBZ - Wall Mount Bracket VVDPSS5T180HTZ - Twin Square Horizontal Tenon, 180 VVDPSS5T90HTZ - Twin Square Horizontal Tenon, Degree 90 Degree VVDPRSWMB90Z - Wall Mount Bracket, 90 Degrees **VVDPTASUNVZ** - Pole Tenon Adapter VVDPSS5SVTZ - (P2) Single Square Vertical Tenon.

