Product Description

Alume WPR LED wall pack is designed with rotatable light heads to adjust the the light output to the right spot. The Alume replaces traditional MH / HPS wall packs using well sealed die-cast aluminum housings and polycarbonate lenses. The Alume is easy to install and has a dimming function available. Replace your MH / HPS wall packs up to 400W with the latest technology in lighting - the Alume WPP!


Project:	Type:
Location:	
Prepared By:	Date:
Comments:	

Performance Summary

- Energy-efficient Philips Lumileds SMD LEDS with high efficacy >130 Lm/W
- USA assembled product with quick warranty support
- In stock and ships from several U.S. locations for guick delivery
- Better visibility than HID or fluorescent with crisp, 5000K white light
- Open frame design with Type V IES 60 degree rotatable beam angle
- · Patented design with high quality components, excellent choice for retrofitting
- · National listing lab tested to IES standard
- High lumen maintenance exceeds DOE requirements
- Solid State with high-shock and vibration resistance
- · Aviation grade aluminum alloy die cast housing with bronze powdercoat finish
- Chromate conversion anti-corrosion coating for long lasting appearance
- Streamlined housing, no rough edges or scraping, with 304 stainless steel hardware
- · Housing and driver compartment is one piece to maximize heat dissipation
- · Innovative quick mount bracket for easy, contractor friendly installation
- 1/9th LED micro color binning enables tight color control
- · Hot color targeting ensures color is within ANSI bin compliance
- · CNC machined LED boards are flatness controlled to 0.1mm to speed up heat dissipation
- · High quality and efficient thermal heatsinks for long life
- Shatterproof polycarbonate lens over the LEDS with rubber grommet
- · Advanced, serviceable, constant current dimmable Sosen driver
- · High power factor with IC controlled LED circuits and low THD driver
- Low junction temperature for long life and low lumen depreciation
- Instant illumination and restrike with no warm up or cold start issues
- · Contains no mercury, lead, infrared or UV radiation and cool to the touch
- Commercial CRI: RA>70
- Operating temperature: -40 to 40 degrees celsius
- 100,000 hour LED life of maintenance-free, safe operation
- IP65 rated for indoor or outdoor locations
- · Certifications: CE, RoHS,UL, cUL, DLC
- 10 year limited warranty

Models:

- VVDWP40WV2: 40W 4800 Lm 18 Lbs
- VVDWP80WV2: 80W 10400 Lm 22 Lbs
- VVDWP120WV2: 120W 15600 Lm 28 Lbs



Alume WPR

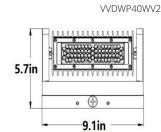
Rotatable Polycarbonate Lens Wall Pack

> Quick Ship - In Stock, Ready to Ship

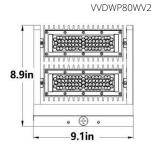
LED Dimmable Luminaire

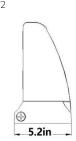












Ordering Information:				Part Number:			
*Adder Applies				Ordering Example: WDWP80WV2-50-S5-UNV-BZ-DM-WM			
Family	ССТ	Optic	Voltage	Finish	Dimming	Mounting	
WDWP40WV2 WDWP80WV2 WDWP120WV2	50 - 5000K	S5 - Type V 60 Degree	UNV - 100-277V	BZ - Bronze	DM - 0-10V Dim	WM - Wall Mount	



Vivid Leds, Inc. Sellersburg, IN 47172 sales@vividleds.us www.vividleds.us

Dimensions, specifications, and product pictures are subject to change without notice.

Dimensional pictures are for reference only They do not reperesent the actual fixture's shop drawing or design.

